

Ideal for Wide Range of High Precision Acoustic Measurement Applications

NA-42

Sound Level Measuring Amplifier



From reliable RION microphone lineup you can select a suitable one.

The NA-42 has three settings for frequency weighting (A, C, Flat) and time weighting (Fast, Slow, Impulse), which covers the requirements of general and environmental acoustic measurements.

Measurement mode can be set to sound pressure level, sound level maximum, or peak sound pressure level.

One or two decimal points can be selected for the numeric readout of measurement results.

In addition, the large LCD panel shows settings and various other information.

Besides AC and DC output, a serial interface and a comparator output are also available.

This makes it easy to integrate the unit in a measurement or monitoring system.

Thanks to its handy box-shaped design, the unit is easily portable, and power can be supplied either by an AC adapter or from internal batteries.

Whether in the lab or in the field, the NA-42 always is a capable performer.

Readout with 2 decimal points



Rear View

The NA-42 covers a wide frequency and measurement level range and supports many different kinds of microphones. It can be used for precision measurements in diverse areas, including manufacturing and research. Suitable microphones include the low-noise microphones UC-34P and UC-57 (available in near future), and the UC-29 for measurements up to 100 kHz.



20 dB indication screen

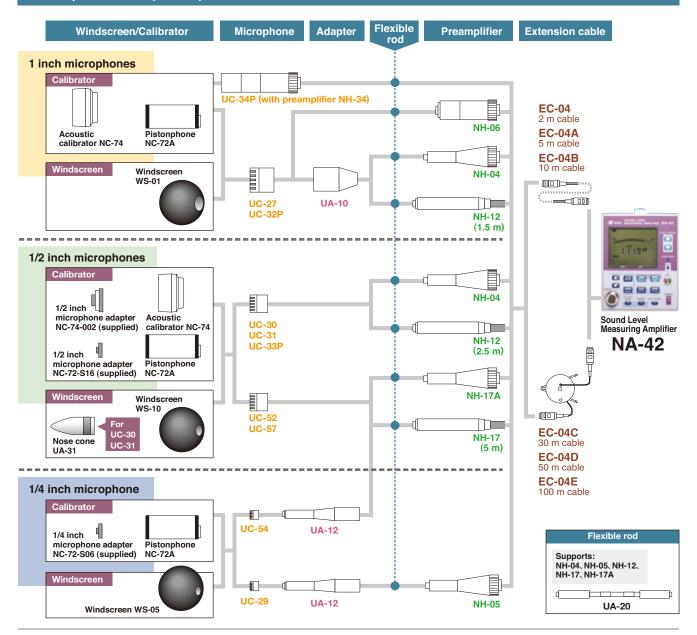


50 dB indication screen

Features

- Wide measurement frequency and level range, plus support for many different microphone types (from low to high sound pressure levels)
- High-resolution readout of sound pressure level down to two decimal points
- Integrated comparator function is convenient for use in measurement and monitoring systems
- Serial communication with up to 16 channels supported (with Multi-Channel Adapter SC-31M/S)
- Large, easy to read LCD panel with backlight
- Continuous operation up to 14 hours on one set of alkaline batteries (size "C" x 4). Batteries function as power failure backup during AC adapter operation.

Microphone and preamplifier combinations



Specifications for various microphone combinations

Overall range of linear operation measured with A weighting, not including overload margin

Model	Range of linear operation	Frequency range	Suitable purpose	
UC-59	28 to 145 dB	10 Hz to 20 kHz	Precision sound level measurement	
UC-52	28 to 146 dB	20 Hz to 8 kHz	General sound level measurement	
UC-34P	10 to 112 dB	10 Hz to 12.5 kHz	Ultra low sound level measurement	
UC-29	50 to 164 dB	20 Hz to 100 kHz	Ultrasonic measurement and high sound pressure level measurement	
UC-27	20 to 145 dB	5 Hz to 12.5 kHz	Low sound level measurement	
UC-54	51 to 164 dB	20 Hz to 100 kHz*1	Ultrasonic measurement and high sound pressure level measurement	
UC-57	22 to 132 dB	20 Hz to 16 kHz	Low sound level measurement (up to 16 kHz)	
UC-31	34 to 155 dB	10 Hz to 35 kHz	High sound pressure level measurement	

^{*1} UC-29/54 frequency range refers to microphone without grid.

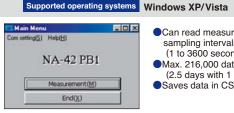
Level range settings

Settings shown in are only available with ±45 V preamplifier voltage.

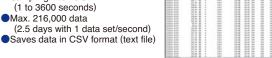
Condition									
Preamplifier gain Microphone sensitivity		Level range (dB)							
0 dB / 20 dB	(dB)								
0 dB	-19.9 to -10.0	60	70	80	90	100	110	120	130
	-29.9 to -20.0	70	80	90	100	110	120	130	140
	-39.9 to -30.0	80	90	100	110	120	130	140	150
	-49.9 to -40.0	90	100	110	120	130	140	150	160
	-59.9 to -50.0	100	110	120	130	140	150	160	170
	-69.9 to -60.0	110	120	130	140	150	160	170	180
20 dB (UC-34P)	-19.9 to -10.0	40	50	60	70	80	90	100	_
	-29.9 to -20.0	50	60	70	80	90	100	110	_

Management Software NA-42PB1

- Allows setup of NA-42
- Reads sound pressure level data every 100 milliseconds
- Reads measurement values displayed on LCD (sound pressure level, sound level maximum, peak sound pressure level)



- Can read measurement values at sampling intervals (1 to 3600 seconds)



Measurement value display screen

Menu screen

Specifications

		NA-42		
Applicable standards		With certain microphone combinations IEC 60651:1979 Type 2, JIS C 1502:1990		
Measurement functions		Sound pressure level, sound level maximum, peak sound pressure level		
Input section	า	Preamplifier input connector		
		Preamplifier power supply: ±12 V or ±45 V (switchable)		
		Microphone bias voltage: 30/60/200 V		
Frequency range		1 Hz to 100 kHz (NA-42 only)		
Frequency weighting characteristics		A、C、FLAT		
Measurement level range		Dependent on microphone combination		
		"		
		//		
Residual noise level		/		
		/		
		"		
Residual no	ise level	A weighting: 1.5 μVrms or less		
(NA-42 only	, without microphone and	C weighting: 1.5 μVrms or less		
preamplifier)	Flat characteristics: 7 μVrms or less		
		Flat (HPF 20 Hz, LPF 20 kHz): 2.5 μVrms or less		
Time weighting characteristics		F (Fast), S (Slow), I (Impulse)		
RMS detect	ion	By digital processing		
Built-in filters		High-pass filter (HPF): 3rd-order Butterworth filter, 20 Hz		
		Low-pass filter (LPF): 3rd-order Butterworth filter, 20 kHz		
Calibration		Electrical calibration using 1 kHz sine wave signal produced by internal oscillator		
Microphone	sensitivity setting range	-69.99 dB to -10.00 dB (0.01 dB steps)		
Outputs	AC output	1 Vrms full-scale		
	(BNC connector)	Output impedance 600 Ω , load impedance 10 k Ω or more		
	DC output	6 V (1 V/10 dB) full-scale		
	(BNC connector)	Output impedance 50 Ω load impedance 10 k Ω or more		
External filte	er input/output	BNC connector		
		Output impedance 600 Ω , input impedance 100 $k\Omega$		
Interface		Serial communication (for setting control from computer and data output)		
		D-sub 9-pin male connector		
Comparator function		Sound pressure level evaluating comparator (M3 screw terminal block)		
Display	LCD	Numeric readout to 2 decimal points or 1 decimal point (switchable)		
. ,	Bar graph	Scale range 50 dB or 20 dB (switchable)		
	Other features	Various setting indicators, backlight		
Power requirements		IEC R14 (size "C") batteries x 4, or AC adapter (NC-98C, supplied)		
Battery life		Alkaline batteries (LR14) approx. 14 hours		
		Manganese batteries (R14P) approx. 6 hours		
Ambient conditions for use		-10 °C to +50 °C (10 % to 90 % relative humidity)		
Dimensions and weight		171 (H) x 120 (W) x 236 (D) mm, 1.8 kg (without batteries)		
Supplied ac	cessories	AC adapter (NC-98C) x 1, storage case x 1, IEC R14 (size "C") batteries x 4		

Optional accessories

•	
Product name	Model number
Management software	NA-42PB1 (Discontinued)
Microphone extension cable	EC-04 (2 m and up)
Input adapter	UA-01
Acoustic calibrator	NC-74

Product name	Model number
Pistonphone	NC-72A
Windscreen	Various
Microphone	Various
Preamplifier	Various



RION Co., Ltd. is recognized by the JCSS which uses ISO/IEC 17025 (JIS Q 17025) as an accreditation standard and bases its accreditation scheme on ISO/IEC 17011. JCSS is operated by the accreditation body (IA Japan) which is a signatory to the Asia Pacific Laboratory Accreditation Cooperation (APLAC) as well as the International Laboratory Accreditation Cooperation (ILAC). The Quality & Environmental Management system Center of RION Co., Ltd. is an international MRA compliant JCSS operator with the accreditation number JCSS 0197.



st Windows is a trademark of Microsoft Corporation. st Specifications subject to change without notice.

Distributed by:



3-20-41, Higashimotomachi, Kokubunji, Tokyo 185-8533, Japan Tel: +81-42-359-7888 Fax: +81-42-359-7442