CNC Vision Measuring System QUICK VISION



Bulletin No. 2118

High accuracy CNC Vision Measuring Machines representing a full range of quality and precision



QUICK VISION: Focusing on the essentials

On the production line, in the quality control room or the laboratory, Mitutoyo offers innovative solutions for all your optical measurement requirements using state-of-the-art image processing technology. Even the most demanding customers will find an off-the-shelf instrument that suits their needs, or one that can be customized to do the job.

This brochure gives you a summary of Mitutoyo's versatile range of vision measuring machines and points you straight to the perfect device or system for your individual measuring tasks. In this brochure you will find all the essential facts on device specifications, configurations, add-ons and software.

This quick, sure and efficient guide will help you to find the system you need. More detailed individual product brochures will then give you further information on the system of your choice.

Whichever machine you choose, with vision measurement technology from Mitutoyo, you can be sure of the experience, competence and performance of one of the world's leading measurement technology specialist and customer-oriented service without comparison.

Mitutoyo: Right in the picture when it comes to precision

Quick Vision Series Evolving Toward Providing True Solutions

With sophisticated edge detection capabilities, an illumination wizard and advanced user-friendly software the Quick Vision Series satisfies the demand for compactness, high accuracy and high throughput in the field of non-contact dimensional measurement.

Continuous Evolution

Mitutoyo has marketed CNC vision measuring machines, including the Quick Vision Series, since the mid-1980s and is proud of its superb delivery record in the global marketplace.

Today, measurement professionals are becoming more and more sophisticated, demanding higher accuracy, compactness and a smaller footprint. Mitutoyo has recently relaunched the Quick Vision Series, which already has a good reputation, to address such demands. The new Quick Vision Series highly integrates advanced optical, sensing, software and vision measuring technologies which Mitutoyo has developed to help customers solve the challenges they face today and beyond.

Traceability

Mitutoyo provides calibration services accredited in three length fields (laser sources, end standards, and line standards).

Also, being the manufacturer of the most comprehensive range of precision measuring instruments available, Mitutoyo provides a number of measuring instruments traceable to national standards, such as coordinate measuring machines, optical measuring instruments, and form measuring instruments, as well as vision measuring machines.



Production of linear scales



Iodine absorption stabilized He-Ne (633 nm) laser for length measurement

Optical

The optical system employed in the Quick Vision Series is based on optical technology that Mitutoyo has accumulated over many years.

This is a practically ideal optical system where the image is flat across the entire view field of view with minimal flare. This is achieved with Mitutoyo designed and manufactured objectives.



Design and production of lenses

Software

Knowledge-Based Software to Control Quick Vision

QVPAK is a constantly evolving software package.

In combination with various other applications, QVPAK delivers multifunctional analysis along with high-speed processing and simple operation.



Kawasaki Research and Development Center

Laser Beam Safety Precautions

This machine uses a low-power Laser beam which conforms to the provisions of CLASS 2 (visible light) of JIS C6802 "Safety of laser products" for measurement.

The CLASS 2 warning/ description label as shown at right is attached to the main unit.



Quick Vision Me

QV ELF 2.0 µm

Standard Accuracy

- Stage Size: 250 x 200 x 200mm (7.87" x 9.84" x 3.94")
- 0.1 µm High Resolution Glass Scales
- White LED Programmable Ring Light
- Mitutoyo High Resolution Optics Highest Range in the Industry (16x-4800x)
- Pattern Focus is Standard
- Patented automatic lighting tools



QV APEX 1.5 µm

High Accuracy

- Stage Size for the 302: 300 x 200 x 200mm (11.81" x 7.87" x 7.87")
- Stage Size for the 404: 400 x 400 x 250mm (15.75" x 15.75" x 9.84")
- Stage Size for the 606: 600 x 650 x 250mm (23.62" x 25.59" x 9.84")
- 0.1 µm High Resolution Glass Scales
- Multi-Colored LED Ring Light
- Mitutoyo High Resolution Optics Highest Range in the Industry (16x-4800x)
- Pattern Focus is Standard
- Easy to Use Windows® Interface





asuring Machines

QV HYPER 0.8 µm

Hyper Accuracy

- Stage Size for the 302: 300 x 200 x 200mm (11.81" x 7.87" x 7.87")
- Stage Size for the 404: 400 x 400 x 250mm (15.75" x 15.75" x 9.84")
- Stage Size for the 606: 600 x 650 x 250mm (23.62" x 25.59" x 9.84")
- 0.02 µm High Resolution Glass Scales
- Multi-Colored Ring Light
- Mitutoyo High Resolution Optics
 Highest Range in the Industry (16x-4800x)
- Pattern Focus is Standard
- 3-D Standard Functionality




Sensor Systems

- QV Touch Probe
- Laser Probes (LIH Type 1) or (CPS Type 4)
- UMAP Probe (micro-probe technology from 15μm 300μm)
- White Light Interferometry (WLI)
- Points From Focus (PFF) Video based (available on all Quick Vision Systems)



QV Touch Probe



Laser Probe UMAP Probe



White Light Interferometry (WLI)



Points From Focus (PFF)

QV-ELF

Compact device for powerful and economic vision measurement.

- CNC-controlled
- Triangular pattern focusing for low-contrast surfaces
- Programmable magnification changer 1X, 2X and 6X
- High-precision measurement lens system 1X, 2.5X, 5X, 10X and 25X
- High-resolution CCD black and white camera
- Resolution 0.1 μm (0.0001mm)
- "One-click tool" technology for optimum edge detection
- User-friendly QVPAK software



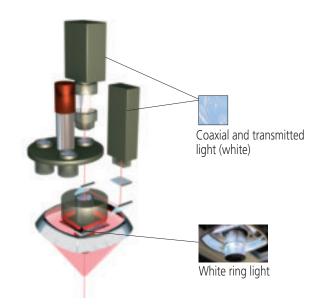
Specifications

Name		Quick Vision - ELF			
Model N	0.	QV-E202	QV-E202 LAF		
Measuring	g range (X × Y × Z)	9.84"x 7.87"x 7.87"	(250 × 200 × 200mm)		
Resolution	r / scale unit	0.1µm / reflective-	type linear encoder		
CCD cam	era	В	& W		
III	Vertical reflected stage light	White LED			
Illuminatio unit	Coaxial	White LED			
dille	Programmable Ring light	White LED			
Measuring	E ₁ X / Y axes	(2+3L / 1000) μm			
accuracy	E ₁ Z axis	(3+5L / 1000) μm			
LAF repea	tability*1	– σ: 0.4μm			
Stage glas	s size	12.28" x 10.59" (312 x 269mm)			
Maximum	stage loading	33lbs. (15kg)			
Dimension	ns of main unit	23.07" x 33.35" x 60.16" (586 x 847 x 1528mm)			
Mass of ma	in unit (including mounting stand)	595lbs. (270kg)			

*1: Applicable to the LAF model only. (Optional)

Remarks: The measuring accuracy is evaluated according to a Mitutoyo inspection method. "L" indicates an arbitrary measuring length (unit: mm).

The accuracy is guaranteed under the following optical conditions: (QV-HR2.5X or QV-SL2.5X) + tube lens 1X.





QV-APEX

Floor-standing CNC model designed for demanding tasks in vision-based measurement and featuring a choice of accuracy specifications. Incorporates four-color LED Coaxial and ring lights.

- CNC-controlled
- Triangular pattern focusing for low-contrast surfaces
- Programmable magnification changer 1X, 2X and 6X
- White LED transmitted stage light
- LED Coaxial light with variable light color
- Programmable 4-quadrant LED ring light with variable light color
- High-precision measurement lens system 1X, 2.5X, 5X, 10X and 25X
- High-resolution CCD black and white camera
- Resolution: 0.1 µm (0.0001 mm)
- "One-click tool" technology for optimum edge detection
- User-friendly QVPAK software



Accuracy:

Specifications

Name		QV-APEX302 QV-APEX404		QV-APEX606				
Optical System		PRO/PRO LAF PRO/PRO LAF		PRO/PRO LAF				
Measuring range (X \times Y \times Z)		11.81"x7.87"x7.87" (300 × 200 × 200mm)	11.81"x7.87"x7.87" (300 x 200 x 200mm)					
Resolution / s	cale unit		0.1µm / reflective-type linear encoder					
CCD camera			B & W					
100 - 21 - 22	Vertical reflected stage		White LED					
Illumination unit	Coaxial	Color LED						
unit	PRL (Ring Light)	Color LED						
	E ₁ X/Y axes	(1.5+3L / 1000) µm						
Measuring accuracy	E ₁ Z axis	(1.5+4L / 1000) µm						
accuracy	E ₂ X-Y plane	(2+4L / 1000) μm						
LAF repeatability*1		σ: 0.4μm						
Maximum stage loading		44lbs.(20kg)	44lbs.(20kg) 88lbs.(40kg)					
Mass of main unit (including mounting stand)		794lbs.(360kg)	1,276lbs.(579kg)	3,197lbs.(1450kg)				

^{*1:} Applicable to the LAF model only. (Optional)

Remark: The measuring accuracy is evaluated according to a Mitutoyo inspection method. "L" indicates an arbitrary measuring length (unit: mm). Accuracy is guaranteed under the following optical conditions: (QV-HR2.5X or QV-SL2.5X) + tube lens 1X for PRO.

QV-HYPER

QUICK VISION HYPER

- CNC-controlled
- Triangular pattern focusing for low-contrast surfaces
- Programmable magnification changer 1X, 2X and 6X
- A choice of measuring range similar to the QV-APEX combined with higher accuracy.
- QV-HYPER is equipped with RGB color LED illumination, a programmable power turret (PPT), and a programmable ring light (PRL) as standard. The laser auto focus (LAF) option is also available.
- A low-expansion glass scale with a linear thermal expansion coefficient of only $(0 \pm 0.02) \times 10^{-6}$ /K helps provide the exceptional accuracy specification. Errors due to temperature fluctuation have been minimized. (resolution 0.02 µm)
- "One-click tool" technology for optimum edge detection
- User-friendly QVPAK software
- * LAF (Laser Auto Focus) is available as an option

Conventional glass scale



Ultra-high accuracy crystallized glass scale



Specifications

Name		QV-HYPER302	QV-HYPER606				
Optical System		PRO/PRO LAF					
Measuring range (X \times Y \times Z)		11.81" x 7.87" x 7.87" (300 × 200 × 200mm)					
Variable magnification unit		Programmable Power Turret 1X, 2X, 6X					
Resolution / scale unit		0.02μm / reflective-type linear encoder*1					
CCD camera		B & W					
	E ₁ X / Y axes	(0.8+2L / 1000) μm					
Measuring accuracy	E ₁ Z axis	(1.5+2L / 1000) μm					
accuracy	E ₂ X-Y plane	(1.4+3L / 1000) μm					
LAF repeatability*2		σ: 0.4μm					
Maximum Stage Loading		33 lbs. (15kg)	88 lbs (40kg)				
Mass of main unit (including mounting stand)		794 lbs. (360kg)	1,276 lbs. (579kg)	3,197 lbs (1450kg)			

^{*1:} Low-expansion glass scale: $(0 \pm 0.02) \times 10^{-6}/K$ *2: Applicable to the LAF model only. (Optional)

Remark: The measuring accuracy is evaluated according to a Mitutoyo inspection method. For other specifications, refer to the QV-APEX specifications.

The accuracy is guaranteed under the following optical conditions: (QV-HR2.5X or QV-SL2.5X) + tube lens 1X.

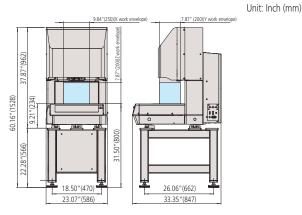




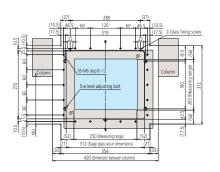


External Dimensions and Dimensions of Measuring Tables

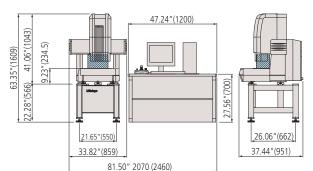
QV-ELF



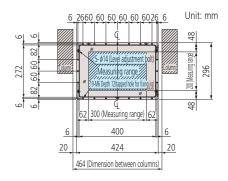
Unit: mm



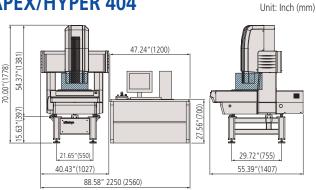
QV-APEX/HYPER 302

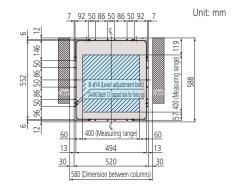


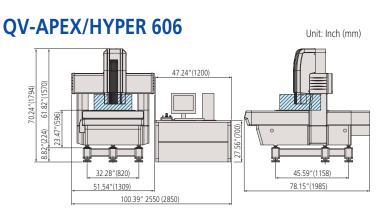
Unit: Inch (mm)

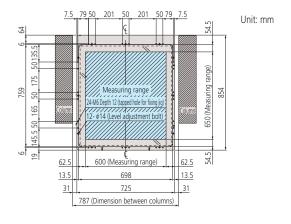


QV-APEX/HYPER 404









QUICK VISION Advanced Optics

Quickly change magnification without calibration or refocusing.

All QUICK Vision models feature programmable switchover between 1X, 2X and 6X magnification to let you select the optimum image size during the measurement cycle – and it's fast, with no need to calibrate and re-focus.

Depending on the magnification, the pixel size and light intensity are adapted to each new adjustment. This allows for 16x to 4800x magnification screen, depending on the objective lens used (0.5X, 1X, 2.5X, 5X, 10X, 25X).

QV Objective Lenses



Objective Lens		QV-SL0.5×	QV-HR1×	QV-SL1×	QV-HR2.5×	QV-SL2.5×	QV-5×	QV-HR10×
Code No.		02AKT199	02AKT250	02ALA150	02AKT300	02ALA170	02ALA420	02AKT650
Optical Magnification		0.5×	1	×	2.5×		5×	10×
Working Distance		30.5mm	40.6mm	52.5mm	40.6mm	60mm	33.5mm	20mm
1x		12.54×9.4mm	6.27×4.7mm		2.49×1.86mm		1.24×0.93mm	0.62×0.47mm
Field of View	2×	6.27×4.7mm	3.13×2	.35mm	1.24×0.93mm		0.62×0.47mm	0.31×0.23mm
	6×	2.09×1.56mm	1.04×0	.78mm	0.41×0).31mm	0.20×0.15mm	0.10×0.07mm

QV-SL0.5× QV-HR10× QV-10× QV-25× offered in addition to the system included objective.

Points From Focus Objective Lenses

	Objective Lens		QV-HR2.5×	QV-5×	QV-HR10×	QV-25×	
Code No.			02AKX895	02AKX900	02AKX905	02AKX910	
	Optical Magnification		2.5×	5×	10×	25×	
	Working Distance		40.6mm	33.5mm	20mm	13mm	
		1×	2.49×1.86mm	1.24×0.93mm	0.62×0.47mm	0.25×0.18mm	
	Field of View	2×	1.24×0.93mm	0.62×0.47mm	0.31×0.23mm	0.10×0.07mm	
		6×	0.41×0.31mm	0.20×0.15mm	0.10×0.07mm	0.04×0.03mm	

PFF objectives are factory mapped and include compensation data.


Calibration chart

(for vision optical head & WLI optical head) Used for pixel size compensation of CCDs and for compensating autofocusing accuracy and optical axis offset at various magnifications of variable magnification PPT/zooming.

CCD camera

Note: There are some limitations to the function of each lens. Please contact one of our sales offices for details.

QV compensation chart (for vision optical head)



Glass chart designed for "in-screen compensation" to compensate for the distortion occurring in the screen caused by the optical system and for "auto-focusing compensation" to minimize auto-focusing fluctuations caused by the object' pattern and texture.

Parabolic mirror of the programmable ring light

Note: There are some limitations to the function of each lens. Please contact one of our sales offices for details.



QUICK VISION Advanced Illumination

Programmable Ring Light (PRL)

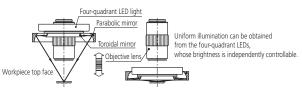
Changing the positions of the two curved mirrors sets the ring light's obliquity to any chosen value between 30° and 80°. This is effective for enhancing the edges of inclined surfaces or very small steps.


Furthermore, the PRL light's illumination can be controlled independently in every direction, front and back, right and left. This makes it possible to configure highly variable lighting settings to match measurement locations.

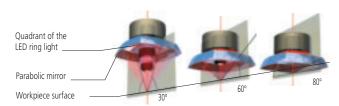


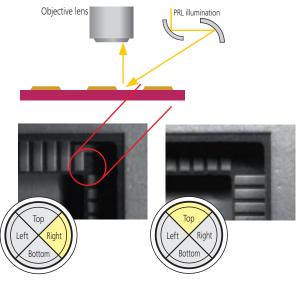








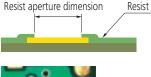





RGB Color LED Illumination


Changing the illumination color between red, green, blue, and white allows for the detection of edges that were not able to be viewed using conventional white light.

Color LED usage example: Resist aperture dimensions on a printed circuit board




















High Accuracy CNC Vision Measuring Machine with Touch Probe for ELF - APEX - HYPER







QV-TP

- Contact and non-contact measurement is possible with a single QV-TP series system.
- A singular coordinate system can be used between the tactile and optical systems.
- Ideal for three-dimensional measurement of press and injection molding, medical devices, electronics and automotive applications
- Available changing rack allows interchanging of probes for increased versatility.
- That provides multiple measurements utilizing several different styli.

Accuracy (TP):

Specifications

Name		QVTP 202	QVTP 302		QVTP 404		QVTP 606			
Optical System		ELF/ELF LAF	PRO/PRO LAF	HYPER/HYPER LAF	PRO/PRO LAF	HYPER/HYPER LAF	PRO/PRO LAF	HYPER/HYPER LAF		
Measuring range ($X \times Y \times Z$)		9.84"x 7.87"x 7.87" (250 × 200 × 200mm)	11.81"x7.87"x7.87" (300 × 200 × 200mm) 15.75"x15.75"x9.84"(400 × 400 × 250mm) 23.62"x25.59"x9.84"(600 ×					'(600 × 650 × 250mm)		
Variable ma	agnification unit		Programmable Power Turret 1X, 2X, 6X							
Resolution /	/ scale unit			0.1 μm (0.02 μm f	or HYPER) / reflective-typ	oe linear encoder				
CCD camer	a .				B & W					
	Coaxial Light	White LED	_	_	_	_	_	_		
m - e - e	Stage Light	White LED	_	_	_	_	_	_		
Illumination unit	Vertical reflected	_	Color LED	Color LED	Color LED	Color LED	Color LED	Color LED		
unit	Contour	_	White LED	White LED	White LED	White LED	White LED	White LED		
	PRL (Ring Light)	White LED	Color LED	Color LED	Color LED	Color LED	Color LED	Color LED		
	E ₁ X/Y axis	(2.0+3L/1000) μm	(1.5+3L / 1000) μm	(0.8+2L / 1000) μm	(1.5+3L / 1000) µm	(0.8+2L / 1000) μm	(1.5+3L / 1000) µm	(0.8+2L / 1000) µm		
Measuring accuracy	E ₁ Z axis	(3.0+5L/1000) μm	(1.5+4L / 1000) μm	(1.5+2L / 1000) µm	(1.5+4L / 1000) µm	(1.5+2L / 1000) µm	(1.5+4L / 1000) µm	(1.5+2L / 1000) µm		
accuracy	E ₂ X/Y axis	_	(2.0+4L / 1000) μm	(1.4+3L / 1000) µm	(2.0+4L / 1000) μm	(1.4+3L / 1000) µm	(2.0+4L / 1000) µm	(1.4+3L / 1000) µm		
TP	E, X-Y-Z plane	(2.4+3L/1000) µm	(1.8+3L / 1000) µm	(1.7+3L / 1000) µm	(1.8+3L / 1000) µm	(1.7+3L / 1000) µm	(1.8+3L / 1000) µm	(1.7+3L / 1000) µm		
QV Objectiv	ve lenses	2.5 QV-HR 2.5x QV-SL2.5x								
LAF repeata	ability*1	σ: 0.4μm								
Stage glass size		12.28"x10.59" (312 × 269mm)	15.71"x10.67"(399 × 271mm)	12.41 "x21.69" (493 × 551mm) 27.4		27.44"x29.84'	"x29.84"(697 × 758mm)		
Maximum stage loading		33 lbs.(15kg)	44 lbs.(20kg)	33 lbs.(15kg)	88 lbs.(40kg)	66 lbs.(30kg)	110 lbs.(50kg)	88 lbs.(40kg)		
Dimensions of main unit		23.07"x33.35"x60.16 "(586×847×1528mm)	33.82 "x37.44" x63.35" (859×951×1609mm) 40.43 "x55.39 "x70.00" (1027×1407×1778mm)		51.54"x78.15"x70.63"(1309×1985×1794mm)					
Mass of main unit (including mounting stand)		595 lbs.(270 kg)	794 lbs.((360kg)	1,276 lbs.(579kg) 3,197 lbs.(1450kg)			s.(1450kg)		

 $^{{\}bf *1}.$ Applicable to the LAF model only. (Laser Auto Focus) Optional

Remark: The measuring accuracy is evaluated according to a Mitutoyo inspection method. "L" indicates an arbitrary measuring length (unit: mm). Accuracy is guaranteed under the following optical conditions: (QV-HR2.5X or QV-SL2.5X) + tube lens 1X for PRO.

Note: This machine incorporates a startup system (relocation detection system), which disables operation when an unexpected vibration is applied or the machine is relocated. Be sure to contact your nearest Mitutoyo prior to relocating this machine after initial installation.

Optional Accessories

Laser Auto Focus Rotary Index

TTL Laser AF


Laser autofocus system for fast and accurate measurement in the Z-axis

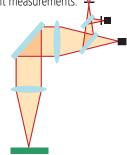
Except for HYBRID models, all QUICK VISION models can be equipped with a laser autofocus system for much faster and more repeatable Z-axis measurements compared to conventional autofocus technology. A TTL (through the lens) technique is used in which measuring range losses due to adjacent sensors are avoided. In addition, the visible laser point can also be used for fast and simple workpiece positioning.



Laser autofocus system.

The Coaxial laser auto focus that uses the double pinhole method and has low directivity, the Quick Vision Series is suited to perform high-speed height measurements.





Laser auto focus (LAF)

Mitutoyo offers models featuring the LAF system which enables high-speed Z axis focusing. This system allows focusing at 20 mm/ second and thus is optimal for high-speed height measurement. Measurement efficiency is greatly increased when there are many measurement points such as when measuring the heights of connector terminals, for example.

*Factory-installed option



CLASS 1 LASER PRODUCT


Safety Precautions for the Laser Beam Safety Precautions for the Laser Beam Used by the Laser Auto Focus Function (Models with the LAF Specification). This model uses a low-output visible laser beam (690 nm) for measurement and conforms to the provisions of class I (visible light) of JIS C 6802 "Safety of laser products." A class I laser warning and description label, like the one shown above is datached to the main unit above, is attached to the main unit.

QV Index

Software-controlled rotary indexer for **QUICK VISION machines**

The horizontal QV Index rotary table turns the measured parts in 0.1 degree increments and thereby allows measurement of several workpiece sides without re-chucking. The software enables fully-automatic CNC operation of the additional axes. Consecutive measurements of the sides and bottom of a workpiece can be made without having to perform refixturing. This leads to a decrease in the production costs related to fixturing, which results in an improvement in measurement efficiency.

Supported models: QV302, 404, 606



Item	Specifications
Maximum workpiece size	ø140mm (Max)
Maximum faceplate loading	2kg (Max)
Resolution	0.1°
Rotational positioning accuracy	±0.5°
Rotational speed	10 r.p.m
External dimensions (W×D×H)	118 _x 150 _x 105mm



Standard Software

More Powerful, User Friendly Windows® Interface Software



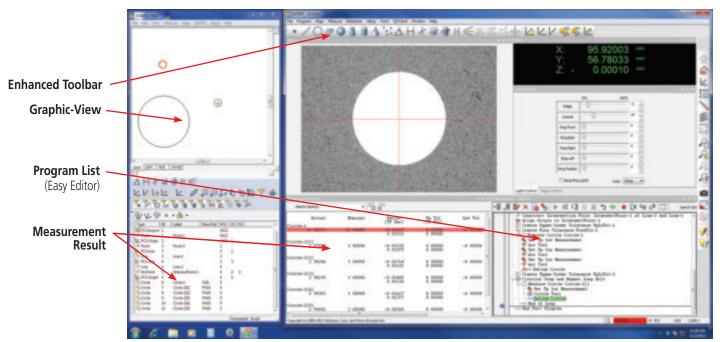
Integrated dual and large monitor support

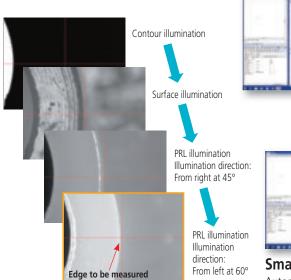






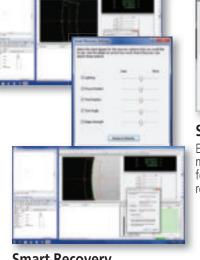
Patented automatic lighting tools Automatically sets optimal light intensity





Lighting Illumination Wizard

Sets up the optimal illumination conditions



Smart Recovery

Automatically adjusts part program parameters to enhance program robustness. Greatly reduces part to part workpiece variation concerns.



Step and Repeat

Easily programs multi-part/multifeatures using graphical representations





Easy Editor

Intuitive graphical tree style part programming

Optional Software

Online Teaching

QV3DCAD-OnLine

QV3DCAD-OnLine uses 3D CAD models to easily create QVPAK part programs. QV measurements can be performed by specifying an element in the CAD data. This improves program creation efficiency more than using a joystick to perform teaching.



Primary display: QVPAK

Secondary display: QV3DCAD-OnLine

Offline Teaching

EASYPAG/PRO





EASYPAG/PRO creates measurement part programs for QVPAK using 2D CAD data. It reduces the number of man-hours for creating part programs, thus allowing a decrease in lead time.



Line-to-arbitrary point distance measurement



Off-line teaching operation display

QV-CAD I/F DXF (IGES)

Displays CAD Data on graphic window to enhance ease-of-measurement and nominal value extraction.

CAD Export function




Drawing a graphic of the

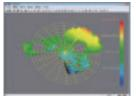


Generated CAD data

3D CAD Import function



3D CAD data display

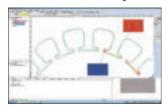


Illustrating flatness using 3D CAD data


Form Evaluation and Analysis Software

FORMPAK-QV

FORMPAK-QV performs contour tolerancing and form analysis from data obtained with the QVPAK edge detection tools and laser probe data points.



Tolerancing example



Example of using QV-WLI to perform line and space and conductor thickness measurements on a printed circuit board

Measuring Support

MeasurLink

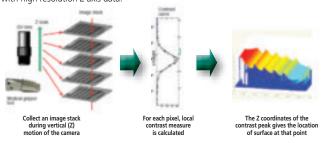
A real-time display of measurement results and statistical analysis on the shop floor, with data saved in a database. Includes SPC and statistical analysis, data filtering and reporting

systems for complete control of your manufacturing processes. MeasurLink includes modules for shop floor data collection, QC room data analysis and reporting, gage R&R studies, and gage tracking.



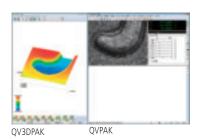
PFF (Points from Focus)


Mitutoyo developed optical data collection method that stitches images together with high resolution Z axis data.



QV3DPAK

QV3DPAK is a software application that composes 3D forms from PFF (points from focus) or WLI (white light interferometer) data.





Note: All information regarding our products, and in particular the illustrations, drawings, dimensional and performance data contained in this printed matter as well as other technical data are to be regarded as approximate average values. We therefore reserve the right to make changes to the corresponding designs. The stated standards, similar technical regulations, descriptions and illustrations of the products were valid at the time of printing. In addition, the latest applicable version of our General Trading Conditions will apply. Only quotations submitted by ourselves may be regarded as definitive.

Mitutoyo products are subject to US Export Administration Regulations (EAR). Re-export or relocation of Mitutoyo products may require prior approval by an appropriate governing authority.

Trademarks and Registrations

Designations used by companies to distinguish their products are often claimed as trademarks. In all instances where Mitutoyo America Corporation is aware of a claim, the product names appear in initial capital or all capital letters. The appropriate companies should be contacted for more complete trademark and registration information.

We reserve the right to change specifications and prices without notice.

Coordinate Measuring Machines

Vision Measuring Systems

Form Measurement

Optical Measuring

Sensor Systems

Testing Equipment and Seismometer

Digital Scale and DRO Systems

Small Tool Instruments and Data Management

Mitutoyo America Corporation

www.mitutovo.com

One Number to Serve You Better 1-888-MITUTOYO (1-888-648-8869)

M³Solution Centers

Aurora, Illinois (Corporate Headquarters)

Westford, Massachusetts

Huntersville, North Carolina

Mason, Ohio

Plymouth, Michigan

City of Industry, California

Birmingham, Alabama

Renton, Washington

